High Torque 18V & 21.6V Cordless Mechanical Pulse Tools

Virtually No Torque Reaction

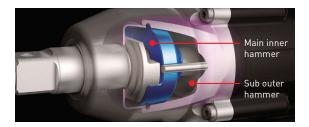
• M16 Bolt up to 400Nm



Advanced Technologies Delivering a Compact, Lightweight Tool with High Torque

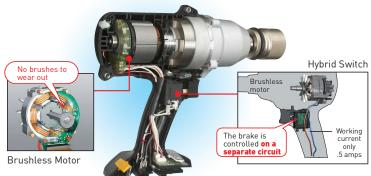
High Efficiency Twin Hammer

New high efficiency twin hammer design delivers high power while reducing tool size, noise, vibration for reduced operator fatigue



Compact, High-Powered Brushless Motor

Compact and high-power brushless motor accomplishes heavy load applications.



Advanced Fastening Features

*Final results may have higher torque ranges with hard joints and lower torque ranges with soft joints.

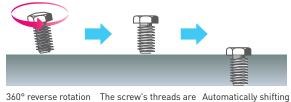


Cross Thread Reduction

The tool first reverses 360 degrees, aligning the threads, greatly reducing the possibility of cross threads.



Reverse Rotation!



360° reverse rotatio before fastening

Maint

aligned with hole to normal rotation



When the fastenings are within 10,000 fastenings of the preset maintenance interval, the display blinks notifying the operator. Once tool reaches the preset interval, the tool is locked out from further use. This function can be set ON or OFF and is defined in 10,000 increment cycles.

(Number of setting: 0-990,000 pcs)



Cross Thread / Rehit Detection

If shut-off is activated before the programmable minimum runtime, the tool alerts the operator to a NOK fastening. (Time setting: 0.1–3.0sec, 0.1sec per stage)



•Example with 3.0sec. normal time setting



Finished with 3.0sec. rundown time

Finished with 2.0sec. rundown time due to cross thread

Finished with 0.5sec. rundown time due to retightening



Auto Battery Shut Down

Before battery power becomes too low to maintain torque, tool automatically shuts down. Blinking LED notifies operator until a charged battery is attached.



Speed Control Function

Speed can be controlled from trigger. Speed control function ON and OFF can be selected by remote.

from a balancer

Tool Hanger (Optional)

Suspend tool vertically or horizontally





LED Light

Program LED to turn on with trigger switch or ON/OFF switch to match operator preference







Tightening Confirmation Lamp OK/NOK both visual and

Vertical position

uk/NUK both visual and audible indicators. Buzzer ON/OFF can be selected.



Horizontal position

Mechanical Pulse Tools

MODELS		EYFLA4A	EYFLA4AR	EYFLA5A/EYFLA5B	EYFLA5AR	EYFLA6B/EYFLA6J	EYFLA6JR		
Voltage		10.8V	10.8V	10.8V	10.8V	10.8V	10.8V		
Shut-off method		Mechanical Pulse - SR Series							
Drive		A = 1/4" Hex Quick Change	A = 1/4" Hex Quick Change	A = 1/4" Hex Quick Change P = 3/8" Sq. Pin Detent	A = 1/4" Hex Quick Change P = 3/8" Sq. Pin Detent	J = 1/2" Sq. Through Hole P = 1/2" Sq. Pin Detent	J = 1/2" Sq. Through Hole P = 1/2" Sq. Pin Detent		
	Nm	3-22Nm	3-22Nm	6-30Nm	6-30Nm	16-53Nm	16-53Nm		
Torque Range	ft. lbs.	2.2-16.2 ft. lbs.	2.2-16.2 ft. lbs.	4.4-22 ft. lbs.	4.4-22 ft. lbs.	11.8-39 ft. lbs.	11.8-39 ft. lbs.		
	in. lbs.	26.55-194.72 in. lbs	26.55-194.72 in. lbs	53.1-265.52 in. lbs.	53.1-265.52 in. lbs.	141.61-469.09 in. lbs.	141.61-469.09 in. lbs.		
Max Torque (F mode, tightening 3 sec.)		Approx. 40Nm M10 Bolt	Approx. 40Nm M10 Bolt	Approx. 90Nm M14 Bolt	Approx. 90Nm M14 Bolt	Approx. 120Nm M14 Bolt	Approx. 120Nm M14 Bolt		
Flush Detection	Modes	L1-L2	L1-L2	L1-L2	L1-L2	L1-L2	L1-L2		
No Load Speed (Torque Setting : RPM)		1: 0-950 2: 0-1300 3: 0-1450 4-8: 0-1550 9-30 & F: 0-2300	1: 0-950 2: 0-1300 3: 0-1450 4-8: 0-1550 9-30 & F: 0-2300	1: 0-1300 2: 0-1450 3: 0-1550 4-30 & F: 0-2300	1: 0-1300 2: 0-1450 3: 0-1550 4-30 & F: 0-2300	1-30 & F: 0-2300	1-30 & F: 0-2300		
PPM (Pulses Per Min)		1: 0-1900 2: 0-2500 3: 0-2800 4-8: 0-3000 9-30 & F: 0-4000	1: 0-1900 2: 0-2500 3: 0-2800 4-8: 0-3000 9-30 & F: 0-4000	1: 0-2500 2: 0-2800 3: 0-3000 4-30 & F: 0-3600	1: 0-2500 2: 0-2800 3: 0-3000 4-30 & F: 0-3600	1-30 & F: 0-3000	1-30 & F: 0-3000		
Weight		1,15 kg (incl. 2.0Ah EYFB32) 1,30 kg (incl. 3.0 Ah EYFB30)	1,15 kg (incl. 2.0Ah EYFB32) 1,30 kg (incl. 3.0 Ah EYFB30)	1,15 kg (incl. 2.0Ah EYFB32) 1,30 kg (incl. 3.0 Ah EYFB30)	1,15 kg (incl. 2.0Ah EYFB32) 1,30 kg (incl. 3.0 Ah EYFB30)	1,25 kg (incl. 2.0Ah EYFB32) 1,40 kg (incl. 3.0 Ah EYFB30)	1,25 kg (incl. 2.0Ah EYFB32) 1,40 kg (incl. 3.0 Ah EYFB30)		
Size (L x W x H)		158 mm x 59 mm x 231 mm (EYFB32B) 158 mm x 59 mm x 248 mm (EYFB30B)	158 mm x 59 mm x 231 mm (EYFB32B) 158 mm x 59 mm x 248 mm (EYFB30B)	158 mm x 59 mm x 231mm (EYFB32B) 158 mm x 59 mm x 248mm (EYFB30B)	158 mm x 59 mm x 231mm (EYFB32B) 158 mm x 59 mm x 248mm (EYFB30B)	172 mm x 59 mm x 231 mm (EYFB32B) 172 mm x 59 mm x 248 mm (EYFB30B)	172 mm x 59 mm x 231 mm (EYFB32B) 172 mm x 59 mm x 248 mm (EYFB30B)		
Wireless Communication with assembly qualifier:		_	OK Fasten=Green light, NOK Fasten=Red light	_	OK Fasten=Green light, NOK Fasten=Red light	_	OK Fasten=Green light, NOK Fasten=Red light		
LED Work Light: (ON/OFF Switch)		V	V	V	V	V	V		
OK/NOK Light: (Green: OK / Red: NOK)		V	V	V	V	V	V		
Rehit Prevention: (Possible to set per 0.1 sec. between 0-3 sec.)		V	V	V	V	V	~		
Battery Indication Lamp: (3 stage)		V	V	V	V	V	V		
Low Power Disable		V	~	V	V	V	~		
Prevent / Detect Cross Threads & Rehits		-	-	-	-	-	_		
Maintenance Interval Alarm		_	_	_	_	_	_		
Variable speed On/Off Switch		-	-	_	_	_	_		
LED Light Setting: On/Off or On with pull of switch		_	_	_	_	_	_		
Buzzer: On / Off		_	_	_	_	_	_		
Snug torque detection delay (Possible to set between 0-3 sec. 0.1 sec. per stage)		_	_	_	_	_	_		
Long socket mode (h1: for 150mm socket, h2: for 250mm socket)		-	-	-	-	-	-		
Work Capacity/Fastening Speed		<m6: 10="" n·m<br="">(EYFB30B) approx. 1200 pcs (EYFB32B) approx. 800 pcs/</m6:>	/pack, approx. 0.7 sec/1pcs	<m8: 22="" 23="" n·m,="" stage:=""> [EYFB30B] approx. 800 pcs/pack, approx. 0.8 sec/1pcs [EYFB32B] approx. 540 pcs/pack, approx. 0.8 sec/1pcs [EYFB32B] approx. 330 pcs/pack, approx. 0.9 sec/1 [EYFB32B] approx. 330 pcs/pack, approx. 0.9 sec/1</m8:>			pack, approx. 0.9 sec/1pcs		
Charging Ti	(Battery pack EYFB30B, Charger EY0L82B) Usable charge: approx. 35 min., Full charge: approx. 45 min (Battery Pack EYFB32B, Charger EY0L82B) Usable Charge: approx. 35 min., Full Charge: approx. 40 min								

EYFMA1B/EYFMA1J	EYFMA1JR	EYFNA1J	EYFPA1J	EYFME1C
14.4V	14.4V	18V	21.6V	14.4V
		Mechanical Pulse - SR Series		
P = 1/2" Sq. Pin Detent	P = 1/2" Sq. Pin Detent	C = 1/2" Square Drive with Ring Retainer and Through Hole J = 1/2" Square Drive with Through Hole P = 1/2" Square Drive Pin Detent	J = 3/4" Sq. Through Hole	C = 1/2" Square Drive with Ring Retainer and Through Hole
25-100Nm	25-100Nm	70-200Nm	160-650Nm	10-53Nm
18.4-73.8 ft. lbs.	18.4-73.8 ft. lbs.	51.6-147.5 ft. lbs.	118-479.4 ft. lbs.	7.3 - 39 ft. lbs
221.27-885.07 in. lbs.	221.27-885.07 in. lbs.	619.55-1770.15 in. lbs.	1416.12-5752.98 in. lbs.	88.5 - 469,09 ft. lbs
Approx. 185Nm M14 Bolt	Approx. 185Nm M14 Bolt	Approx. 470Nm M24 Bolt	Approx. 700Nm M24 Bolt	Approx. 80Nm M14 bolt
L1-L2	L1-L2	L1-L2	L1-L2	L1-L2
1-30 & F: 0-2300	1-30 & F: 0-2300	1-30 & F: 0-2300	1-30 & F: 0-2300	0 ~2300
1-30 & F: 0-3200	1-30 & F: 0-3200	1-30 & F: 0-2200	1-30 & F: 0-2200	0 ~3500
1.3 kg (incl. 2.0Ah EYFB41) 1.5 kg (incl. 4.2Ah EYFB42)	1.3 kg (incl. 2.0Ah EYFB41) 1.5 kg (incl. 4.2Ah EYFB42)	3.0 kg (incl. 5.0Ah (EYFB50B))	3.6 kg (incl. 4.2Ah (EYFB60B))	1.5 kg (incl. 2.0Ah EYFB41) 1.7 kg (incl. 4.2Ah EYFB42)
	172 mm x 59 mm x 231 mm (EYFB32B) 172 mm x 59 mm x 248 mm (EYFB30B)	233 mm x 77 mm x 286 mm	233 mm x 77 mm x 286 mm	381 mm x 96 mm x 60 mm (EYFB41B) 399 mm x 96 mm x 60 mm (EYFB42B)
_	OK Fasten=Green light, NOK Fas- ten=Red light	-	_	_
V	V	V	V	~
V	V	V	V	V
~	V	V	V	V
V	V	V	V	~
V	V	<i>V</i>	V	V
_	_	V	V	V
_	_		V	V
_	_		V	V
_	_	· · · · · · · · · · · · · · · · · · ·	v	v
		· · · · · · · · · · · · · · · · · · ·	V	V
	_	_	_	_
	_			_
<m12: 71="" n·n<br="">(EYFB42B) approx. 780 pcs/ (EYFB41B) approx. 350 pcs/</m12:>	pack, approx. 0.9 sec/1pcs	<m12: 100="" 13="" n·m,="" stage:=""> approx .500pcs/pack</m12:>	<m16: 180="" 6="" n·m,="" stage:=""> approx .450pcs/pack</m16:>	<m10: 25="" 53="" n·m,="" stage:=""> [EYFB42B] 250 pcs/pack, 2.2 sec/1pcs[EY-FB41B] 120 pcs/pack, 2.2 sec/1pcs</m10:>
Usable Charge: approx. 50 mi (Battery Pack EYFB4)	2B, Charger EY0L82B) n., Full Charge: approx. 60 min IB, Charger EY0L82B) n., Full Charge: approx. 40 min	Battery pack EYFB50B, Charger EY0L82B) Usable Charge: approx. 65 min. Full Charge: approx. 80 min	(Battery pack EYFB60B, Charger EY0L82B) Usable Charge: approx. 65 min. Full Charge: approx. 85 min	(Battery Pack EYFB41, Charger EY0L82B) Usable Charge: 35min, Full Charge: 40min(Bat- tery Pack EYFB42, Charger EY0L82B) Usable Charge: 50min., Full Charge: 60min

Assembly Tool Accessories

Batteries & Chargers



EY9L20B 7.2V 1.5Ah Li-ion Battery Pack



EYFB32B 10.8V 2.0Ah Li-ion Battery Pack



EYFB30B 10.8V 3.0Ah Li-ion Battery Pack



EYFB41B 14.4V 2.0Ah Li-ion Battery Pack



EYFB42B 14.4V 4.2Ah Li-ion Battery Pack



EYFB50B 18V 5.0Ah Li-ion Battery Pack



EYFB60B 21.6V 4.2Ah Li-ion Battery Pack



EYOL20B 7.2V Charger



EYOL82B 10.8V - 28.8V Charger

Protector Covers



EYFA02-H Battery Protector for EYFB30B



EYFA03-H Battery Protector for EYFB32B



EYFA04-H Battery Protector for EYFB40B/EYFB42B



EYFA06-H Battery Protector for EYFB41B



EYFA10-H Battery Protector for EYFB50B



EYFA08-H Battery Protector for EYFB60B



EYFA05 EYFG Tool Protectors -A (blue) -Y (yellow) -H (gray)



EYFAU1 EYFLA4/5/6, EYFMA1 Tool Protectors -A (blue) -Y (yellow) -H (gray) -G (green)



EYFA09 EYFNA Tool Protectors -A (blue) -Y (yellow) -H (gray) -G (green)



EYFA07 EYFP Tool Protectors -A (blue) -Y (yellow) -H (gray) -G (green)



EYFA13
EYFLA7/8/9, EYFMA2 Tool Protectors
-A (blue), -Y (yellow)
-H (gray), -D (orange) -G (green)



EYFA12
EYFME Tool Protectors
-A (blue), -Y (yellow)
-H (gray), -G (green)

Accessories



EYFA32BClutch Adjustment Tool for EYFG Series Tools



EYFA40B EYFG Tool Hanger



EYFA41B EYFN/EYFP Tool Hanger



WEYFEA1N3137 Clutch Lock Out Cover for EYFEA1N



EYFA31B

Remote Control for all EYFG/EYFL/
EYFM/EYFN/EYFP Tools